Duct Cool

long pull vent system

a complete remote cooling solution that allows you to manage the heat in closets quietly and effectively

- Removes air from enclosed areas with minimal noise
- High powered mixed flow fan is quieter and more efficient than centrifugal fans
- Operates only when needed, minimizing noise and dust
- Includes 25 ft. of flexible insulated duct
- Simple installation with flexible positioning options



SYSTEM

Long pull vent system shall be Middle Atlantic Products model # DUCT-COOL-__PT (refer to chart). DUCT-COOL-__PT shall measure __W x __H x __D with the air duct having a diameter of __ (refer to chart). Fan shall displace __CFM with a maximum decibel level of __ (measured 1 meter centered horizontally and vertically, using 15 feet of straight hose) (refer to chart). Temperature probe with 30 ft. wire shall be provided for temperature sensing that automatically turns on at 88° F and turns off automatically at 85° F. DUCT-COOL shall include 25 ft. of flexible insulated duct, consisting of a flexible helix core made of 2-ply polyester laminate and corrosion resistant zinc coated wire, surrounded by a blanket of glass fiber insulation, jacketed by a heavy duty, fire retardant black polyethylene vapor barrier. DUCT-COOL shall also include a powder-coated steel mounting plate. Mounting plate shall be constructed of 16-gauge steel. Mounting plate shall have the ability to be mounted on 16" studs or on flat surfaces. DUCT-COOL shall include a louvered vent and mounting collar to mount to desired wall or ceiling and connect flexible insulated duct to inline mixed flow fan unit. DUCT-COOL shall be manufactured by an ISO 9001 and ISO 14001 registered company. DUCT-COOL shall be ETL Listed to UL standard 1419 in the US and CAN/CSA C22.2 #1 in Canada. DUCT-COOL shall be warrantied to be free from defects in materials and workmanship for a period of 3 years.

THERMOSTAT

Optional thermostat shall be Middle Atlantic Products model # THERM-A. Thermostat shall be mounted into a standard Decora® opening. THERM-A shall have a user definable temperature range (60° F to 100° F). THERM-A shall be for indoor use in dry locations only. Module shall be warrantied to be free from defects in material or workmanship under normal use and conditions for a period of 3 years.

Customizable specification clips available at middleatlantic.com



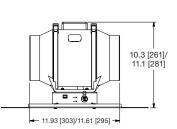


Duct Cool basic dimensions

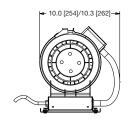
all dimensions in inches unless otherwise noted [all dimensions in brackets are in millimeters]

top view fan assembly may be rotated before mounting to joist joist mount mount adapter adapter

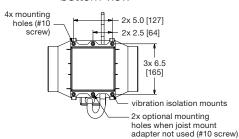
front view



side view



bottom view



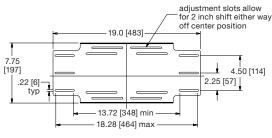
DUCT-COOL-1PT (duct and hardware kit not shown)



DUCT-COOL-2PT (duct and hardware kit not shown)



joist mount adapter







grip range 0 [0] to 1.31 [33]

louvered vent

- Note:
 1. When two sets of dimensions are shown, first set is for DUCT-COOL-1PT and second set is for DUCT-COOL-2PT.
- 2. Louver max grip range: 1.313 [33]3. dBA will vary depending on many factors. Some major factors include: hose length, mounting location, and qty of bends in tubing

Voltage Part # (VAC @ 60Hz) Current (A) CFM (M3/MIN) DUCT-COOL-1PT 120 0.28 135 (3.8) DUCT-COOL-2PT 120 0.54 293 (8.3)

