INSTRUCTION SHEET

WL-60

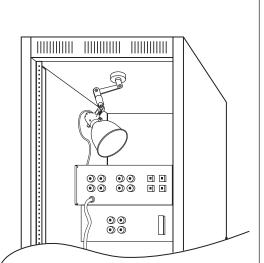
MAGNETIC WORK LIGHT

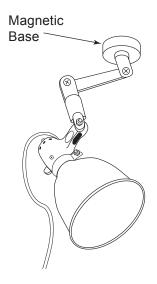
INTRODUCTION

The WL-60 magnetic work light is designed to provide illumination in the interior of steel electronic enclosures when installing and servicing equipment.

MAGNETIC BASE

Allows work light to be attached to any steel surface and can be easily relocated.





STANDARD LAMP SOCKET

Accommodates a 9W (60W equivalent) LED bulb (included). An on/off switch is incorporated into the socket.

18' LINE CORD

An 18', 2 wire, double insulated, line cord is provided with a standard NEMA 1-15p plug. This eliminates the need for extension cords.

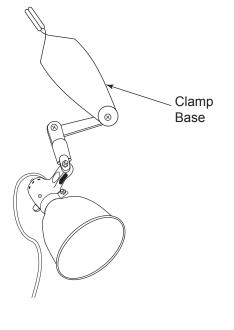
ALUMINUM SHADE

Aids in beam reflection and provides bulb protection.

SUPPORT ARM

Quadruple jointed arm design allows great flexibility while reducing the overall size of the fixture.

Wing nuts at all joints allows light beam to stay where it is aimed.





I-3001 Rev D

WARRANTY

For warranty information, refer to http://www.middleatlantic.com/company/about-us.aspx#warranty

Corporate Headquarters Corporate Voice: 973-839-1011 - Fax: 973-839-1976 / International Voice: +1 973-839-8821 - Fax: +1 973-839-4982 www.middleatlantic.com - info@middleatlantic.com

Middle Atlantic Canada Voice: 613-836-2501 - Fax: 613-836-2690 / ca.middleatlantic.com customerservicecanada@middleatlantic.ca

Factory Distribution USA: NJ - CA - IL Canada: ON

At Middle Atlantic Products we are always listening. Your comments are welcome.

Middle Atlantic Products is an ISO 9001 and ISO 14001 Registered Company.

